### GARDEN ROOMS

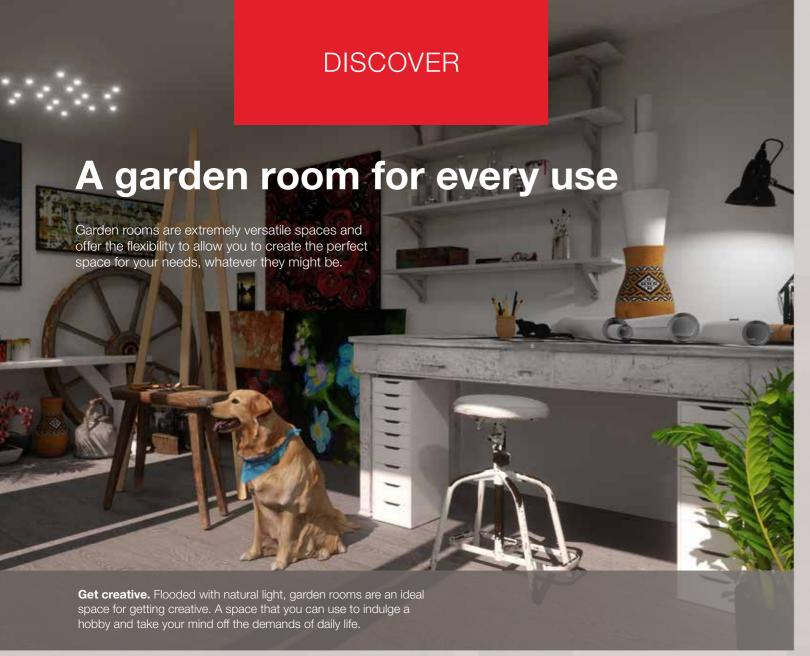
# living in the outdoors






## CONTENTS

DISCOVER	4
GARDEN ROOMS OVERVIEW	10
STUDIO ONE	12
STUDIO VIEW	14
STUDIO FRAME	16
STUDIO CANOPY	18
DISCOVER THE EXTRAS	20
GARDEN ROOM DESIGN	
IN FIVE EASY STEPS	26
SUSTAINABILITY	38
USEFUL INFORMATION	36









**Entertaining** at home has been a growing trend for a few years now, adding a garden room to your garden is an ideal way to create an extra space for entertaining both day and night. Take advantage of warm sunny days in the garden that drift into balmy summer evenings, where you can sit back, relax and enjoy catching up with friends and family.









Working from home has many advantages, from saving time on the daily commute, reducing your carbon footprint, increasing productivity and improving your work life balance. We may not always have the space in our homes to create the best working environment, but using a garden room to create a home office allows you to keep your work and home life separate, with all the advantages of working from home.







# **Garden Rooms**

through the seasons

A garden room is an ideal place to work, relax, exercise or create. All of our Garden Rooms are fully insulated and come with A-rated doors and windows, and a heater as standard. So you can be sure that whatever the weather, your garden room will be a comfortable space all year round.





## Trust us to deliver your dream

# outdoor living sprace

We believe making improvements to your home should be easy - and you shouldn't have to break the bank to do them either. That's why we've worked tirelessly for years to produce premium-quality products that offer excellent value for money.

Our Garden Rooms have been carefully designed to give you choice and flexibility. They've been built to the latest standards, using the best technology and come with lengthy guarantees.



### Made and recycled in the UK

Our supply partners recycle around 3 million window and conservatory frames each year and use some of that material to manufacture the windows and doors in your Garden Room.



### Energy efficient construction

Our Garden Rooms have double-glazed glass and high-quality insulation to retain heat.



### Guaranteed for your peace of mind

10-years on the building structure, external cladding and window and door frames. 3-years on window and door hardware.



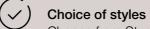
Create a space that's personal to you.



Quick to install, prefabricated panel construction. Yours to enjoy within four weeks of ordering.

### It's all

# in the detail



Choose from Studio One, Studio View, Studio Frame, Studio Canopy or contact us to discuss your bespoke design

Sizes for every space

We have 16 standard sizes available, but if you're looking for a different size we're happy to discuss your requirements

( ) Excellent thermal efficiency

choice of 10 colours

Meaning you can use your garden room all year round

Choice of low-maintenance cladding
Horizontal or vertical cladding options in a

Low-maintenance weatherproof roof with guttering

With EPDM rubber to withstand any weather

Choice of three stylish doors
Made from energy-efficient UPVC and

Made from energy-efficient UPVC and double-glazed glass

Add additional full height or corner windows

Made from energy-efficient UPVC and double-glazed glass

✓ Ultra-secure locks

A multi-point locking system keeps your things safe

Internal electric kit included
Includes four spotlights, one double switch,
three double sockets and a panel heater

Unfinished interior with optional plastering
The interior is finished with OSB, with
the option to have it fully boarded or fully
plastered

Optional flooring pack

With a choice of four flooring and three skirting colours



# GARDEN ROOMS DESIGN OVERVIEW

Our Garden Rooms are available in four attractive designs, Studio One, Studio View, Studio Frame and Studio Canopy each offering their own unique style with customisable options that allow you to personalise it in a way that suits your needs.

The exterior can be finished in either a traditional shiplapped or a modern vertical flush cladding which is made from low maintenance composite PVC. Choose from a range of six New England colours or four natural wood effect colours that will blend beautifully with any garden.





Inside, our Garden Rooms are finished with OSB giving you a blank canvas to create your perfect space and come as standard with a full electric pack. This includes plug sockets, lighting and a

Take advantage of our interiors pack that offers a choice of wall cladding, luxury vinyl flooring and recycled UPVC skirting, meaning that your garden room will be ready to use as soon as it's installed; or for ultimate flexibility choose to have your walls boarded and plastered.

panel heater.

To complete your garden room, choose from our stylish French, sliding or bi-fold doors in a choice of three colours, with five door furniture colour options. To add an extra touch of personalisation, there's options to add an additional full-height window, a corner window or even extra storage space.

Available in a range of sizes from 2.54m x 2.54m to 6.2m x 3.76m there's a room to suit every garden.





corner window

# An outdoor living space to

# complement your home

Our Studio One Garden Room is a beautiful addition to any garden, combining practicality with style, the Studio One Garden Room can be easily tailored to meet your needs, along with a choice of 16 standard sizes and three door styles, you also have the opportunity to create something a little more bespoke by adding additional full-height or corner windows.

16 sizes

16 sizes plus a sidestorage add-on option 10 colours

Six Coastline and four wood effect cladding colours

3 styles

Sliding, French or bi-fold doors




Door and window frames in Anthracite Grey, White or Golden Oak

full height window









# **Dual aspect doors**

# for a perfect garden view

Offering the perfect balance of natural light and garden views, the Studio View Garden Room is a garden lovers dream. The dual aspect doors allow light to flood into the entire garden room. If that isn't

enough to convince you that this is the perfect garden room for you, opening up both sets of doors creates the perfect flow between your garden room and your garden.



15 sizes plus a sidestorage add-on option



Six Coastline and four wood effect cladding colours




Sliding, French or bi-fold doors



Door and window frames in Anthracite Grey, White or Golden Oak









# **Traditional design**

# meets contemporary style

The Studio Frame Garden Room combines a traditional garden room design with a modern twist. The contemporary front veranda surrounds the garden room and creates an additional space for you

to enjoy while elevating the look of a standard garden room. Due to its modern twist on tradition, this design of garden room is a perfect fit if you are looking for functional luxury.

16 sizes

16 sizes plus a sidestorage add-on option 10 colours

Six Coastline and four wood effect cladding colours

3 styles

Sliding, French or bi-fold doors

3 colours

Door and window frames in Anthracite Grey, White or Golden Oak





## The ultimate

# indoor outdoor sprace

The Studio Canopy takes garden rooms to the next level, allowing you to combine your garden room with a canopy, perfect for creating a seating or dining area that offers shelter from the midday sun or a passing shower, and allows you to continue to enjoy your outdoor space come rain or shine.

You can even choose to add an extra set of side doors to your garden room giving you direct access to the canopy area. For extra privacy, the canopy sides can also be enclosed to suit your needs.



16 sizes plus a sidestorage add-on option 10 colours

Six Coastline and four wood effect cladding colours

3 styles

Sliding, French or bi-fold doors

3 colours

Door and window frames in Anthracite Grey, White or Golden Oak

4 canopies


Create your ideal canopy, four side enclosure options and three sizes





 $\mathbf{3}$ 

**DISCOVER** THE EXTRAS





corner window

# **Window options**

to frame your view

to natural light helps to improve our wellbeing, so adding an extra window to your garden room is a fantastic way to allow more light to flood the space helping you to connect with the outdoors.

We all know that being in nature and being exposed Choose between a full height or corner window or add both to create a garden room to suit your space and style.






# DISCOVER THE EXTRAS

## Need more storage?

add-on storage

Do you love the idea of a garden room but still need somewhere to store those items that create clutter? Our add-on storage extension is the perfect solution. The add-on storage extends out from the side of your garden room and provides extra space for storage. It's accessed through a single double-glazed or unglazed door.



## **Create your perfect interior**

interior prack

Our Garden Rooms come with OSB lined interior walls as standard. You can add an Interior Décor Pack to complete the finish. So, your space will be ready to use as soon as it's installed.



### **Wall Cladding**

Panelled walls are the perfect way to create a cosy atmosphere in your garden room. They're incredibly durable and easy to clean. Choose from three classic colours and textures: Fun Wood, Brown Slate and Light Wood.



### **Luxury Vinyl Flooring**

Vinyl flooring is ideal for garden rooms. It's easy to clean, and it's slip and water-resistant, it also adds sound and insulating properties to help your room feel snug all year round. Choose from four beautiful wood effect colours: English Oak, Irish Oak, Swedish Oak and Norwegian Oak.



### **Recycled UPVC Skirting**

Skirting boards add the finishing touch to your room. The surface never needs sanding or painting. Simply wipe clean to keep it looking its best. Choose from three stunning colours: English Oak, White Satin and Anthracite Grey.



## Prefer to choose your own interior finishes?

Opt for a skimmed plasterboard finish to the walls and ceiling, giving you the ultimate flexibility to decorate your garden room in a style that suits you.



### Add a side door

and decking

All of our Garden Rooms have the option to add an extra set of side doors. Take our Studio Canopy Garden Room, for example, not only can you add side doors, the option to add composite decking is available too giving that added bit of luxury below the canopy.

## **Bespoke service**

# something else in mind?

We know that sometimes you will have specific design needs for your garden room. If you can't see your dream garden room in our brochure, let us know! We're happy to discuss your requirements and design a garden room that's perfect for you.



 $\mathbf{1}$ 

**How To Design** 

# zour perfect garden room

Our Garden Rooms are designed to be versatile. That means you can choose the size, finish\* and specifications to create a bespoke design that suits your needs.

The following pages take you through all of the options available to help you plan your dream space. But don't forget, our expert team are on hand, waiting to take you through the journey when you're ready.

Step 1: Choose your design

Step 2. Choose your size

Step 3: Choose your cladding style and colour

Step 4: Choose your door style and colour

Step 5: Choose your extras

Step 6: Decide if you want an optional interior pack or storage extension

## Step one

choose your Jarden Room de sign

### **Studio One**





\*All of our Garden Rooms are supplied with a black roof and fascia boards

### **Studio View**





**Studio Frame** 





**Studio Canopy** 





Step two choose your size



\* NOT AVAILABLE IN THE STUDIO VIEW GARDEN ROOMS

**DOOR OPTION** 

# Step three choose your cladding





# Step four choose your doors





**FRENCH DOORS** 

1.8m wide (1.2m wide on 3.76m wide buildings)

**SLIDING PATIO DOORS** 2.4m wide (left/right opening)

**BI-FOLD DOORS** 

2.4m wide (left/right outward opening)

### **External Cladding**



**ANTHRACITE GREY** Vertical Coastline



MOONDUST **GREY** Vertical Coastline



**SOFT GREEN** Vertical Coastline



CORIANDER OAK Vertical Cladding





**ANTEAK** Vertical Cladding



**SHEFFIELD** CONCRETE Vertical Cladding



TRUFFLE OAK Vertical Cladding



ANTHRACITE **GREY** Horizontal Coastline



PIGEON BLUE Horizontal Coastline



MOONDUST GREY Horizontal Coastline



TAUPE Horizontal Coastline



SOFT GREEN Horizontal Coastline



OYSTER Horizontal Coastline

### **Door & Window Frame Colours\***



**ANTHRACITE GREY** 



WHITE



**GOLDEN** OAK

\*INTERIOR FRAME IS WHITE **AS STANDARD** 

### **Door Handle Colours**







CHROME



WHITE



SATIN SILVER SATIN BLACK

# Step five choose your extras

### **Storage Extension**

available for all Garden Rooms



### **Corner Window**

available for Studio One and Studio Canopy



### **Full Height Window**

available for all Garden Rooms



### Canopy and side enclosure options

available for Studio Canopy and Studio View













**Decking** available for Studio Canopy

## Step six

# add an interior prack

Let us complete your garden room interior by upgrading to our interior decor pack. Choose to include all options or pick from the extras you want.



### Interior pack option includes interior cladding flooring and skirting

### **Interior Finish**



(STANDARD)



**PLASTERBOARD** (OPTIONAL)



**PLASTERBOARD** AND SKIMMED (OPTIONAL)

### **Flooring**



**ENGLISH OAK** 



**IRISH OAK** 



**SWEDISH** OAK



**NORWEGIAN** OAK

### **Interior Cladding**



**FUN WOOD** 



**LIGHT WOOD** 



WHITE

### **Skirting Boards**





**GREY** 

**ENGLISH OAK** 



# **Our Garden Rooms, windows** and doors are made & recycled

### Our Garden Rooms offer excellent thermal performance

Constructed from prefabricated structural insulated panels, or SIPs for short, UPVC windows and doors, and A-rated double-glazing, our Garden Rooms will keep you snug and warm in winter. The high-quality insulation works together to keep the heat in, reduce energy consumption and keep your bills down.

UPVC has long been recognised as an energy-efficient material for doors and windows. But did you know it's sustainable too? UPVC lasts up to 35 years, it's 95% recyclable and can be recycled up to 10 times. So, it can be reused, with minimal impact on the environment, for 350 years.

Our Garden Rooms also use timber that's certified as sustainable by the Forest Stewardship Council (FSC), and the cladding is made from 100% recyclable material.

### We're committed to reducing our impact on the environment

Our supply partner recycles around 3 million waste UPVC frames every year and use recycled or recyclable materials in all of their products. Plus, it's all completed in the UK - reducing CO<sub>2</sub> emissions and cutting down travel miles. So, our Garden Rooms represent a genuinely sustainable option that's good for your home, your pocket and the environment.

# USEFUL INFORMATION

## **Construction details**

for your garden room

All of our Garden Rooms are built to the highest standards, they've been meticulously crafted to provide long-lasting warm, quiet spaces, and best of all, our Garden Rooms are delivered prefabricated, so they can be installed quickly, with minimum mess and disruption.

### **Roof Construction**

The roof is constructed from a 122mm rigid insulated core sandwiched between 11mm OSB and finished with a EDPM roof membrane.

Internally the ceiling is finished with OSB as standard with the option to upgrade to a plasterboard and plaster finish.



### **Wall Construction**

Structurally the walls are constructed from SIP panels, a 77mm rigid insulated core sandwiched between 11mm OSB, topped with a breathable membrane.

Externally the walls are finished with your choice of our patented Coastline composite cladding, or our vertical foiled cladding range.

Internally the walls are finished with OSB as standard with the option to upgrade to a plasterboard and plaster finish.

### **Floor Construction**

The floor is constructed from a 77mm rigid insulated core sandwiched between 11mm OSB.

The OSB finish is ready for you to lay your chosen flooring\*, or you can choose to add flooring from our interior pack options.

\* Underlay is required prior to laying flooring

The result is a fully insulated, thermally efficient garden room that never requires any exterior sanding, staining or painting, leaving you free to relax and enjoy your new space all year round.

### **Foundations**

for your garden room

When you're buying a garden room, the foundations may be the last thing you think about, but they're an essential feature. A strong, stable foundation is vital to ensure your garden room is supported for years to come.

We recommend having your garden room installed on a level concrete base or with ground screws.

### **Ground Screws**

### What are ground screws?

Ground screws are huge screws that are bored deep into the ground. The heads of the screws protrude above the ground providing a stable, level surface for your garden building to be built upon.

When ground screws are used to create a level base for your garden room, the gap created to level the garden room base is enclosed with fascia boards to ensure a sleek finish.







## **Choosing The Perfect Place**

for your garden room

There are a few important things to consider when you're deciding where to put your garden room. So, we've put this guide together to help you.

( Do I need planning permission?

We've carefully designed our Garden Rooms so that planning permission isn't needed in 90% of cases. All of our Garden Rooms are built to a height that falls within permitted development and comply with Building Regulations.

### You may need planning permission if:

- you want to build in front of the principal elevation of your house (generally classed as the elevation containing the front door)
- you live in a conservation area
- you live in a listed building
- your building takes the total area of land occupied by buildings to over half (not including the original dwelling house as it was in 1947)
- you or anyone else plans to live in the building

If you think you'll need planning permission, or if you're not sure, please consult your local planning office.

- To ensure you get the right size garden room for your needs, it's important to think about how it will be used now and in the future. For example, if it's going to be an office for one person, is it possible you may need room for two people later? Getting the right size from the start can save you a lot of cost and hassle in future.
- What time of day are you going to use it?

  The way light comes into a room can change the way it feels. Having the door or windows facing south or west will capture natural light and increase the temperature of the room. But if they're facing north or east, the room may feel dark and cool.
- How are you getting to your garden room?

  If you're planning to use your garden room all year round, you may want to lay a path from the house to the room so you don't have to walk over wet or muddy grass during the winter.

(v) How is electricity installed in your garden room?

All of our garden rooms come with electrics installed; however, you will need to arrange for armoured cable to be installed from the house to the garden room. You will need to consider the path of the cable and ensure there are no obstacles in the way. You will also need to arrange an electrician to connect the power.

Consider fences and hedges

If you're planning to put your garden room near a fence or hedge, you'll need to leave a minimum 50cm gap if your garden room is under 15sq meters and a minimum 1m gap if your garden room is over 15sq meters. This is to ensure our installers have space to construct the building, but also so you can maintain the hedge or fence and clean the building.

What about your view?

The view from your garden room can change the way you feel about it when you're in it. So, sit in the space you're thinking of using and consider where the doors and windows will be and what you'll be able to see from there. If you want a quiet space where you can work or relax, keep the building away from overlooking neighbours and their barbecue and play areas.

(V) What's the condition of the ground?

Your garden room needs to be built on flat, well-drained ground. So, think about what the ground is like at different times of the year. If it's regularly water-logged, then it's probably not the best place to put it.

